

38 500 003



- under-mounted
- 500 x 400 mm
- sink depth 175 mm
- suitable for base units 550 mm
- radius 12 mm

Drain and overflow set not included in the scope of supply. See Required miscellaneous.

Drain and overflow set not included in the scope of supply. See Required miscellaneous.

Required miscellaneous



Pop-up waste and overflow with electronic control - Stainless Steel

10 410 003-85

•31/2" electronic drain valve (TouchFlow)

•31/2" strainer waste valve

Required miscellaneous



Pop-up waste and overflow with knob - Stainless Steel

10 405 003-85

Required miscellaneous

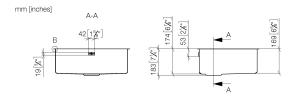


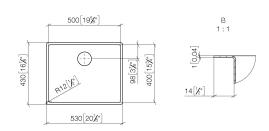
Pop-up waste and overflow closable by hand - Stainless Steel •31/2" drain valve closable by hand

10 400 003-85



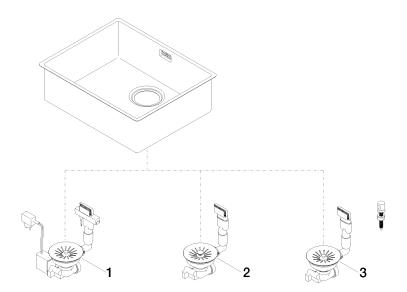
38 500 003







38 500 003





38 500 003

Spare parts list

No.	Item Number	Name	Quantity used	Delivery time
•	10 410 003-85	Pop-up waste and overflow with electronic control - Stainless Steel	3	2