

TARA



Fits: TARA, LISSÉ, VAIA, META

- rain shower Ø 300 mm
- PURE RAIN, max. flow rate 6.8 l/min (at 3 bar)
- PURIFY RAIN, max. flow rate 6 l/min (at 3 bar)
- Distance to ceiling from bottom edge of shower 40 mm
- with anti-scale system
- Output 350 mA SELV / Class II
- F
- Provided by customer: Light switch
- Not suitable for use in a steam room.

Three-way diverter trim is sold separately Pre-assembly kit for three-way diverter included includes light bulbs with a Class F energy efficiency

Three-way diverter trim is sold separately

Pre-assembly kit for three-way diverter included
includes light bulbs with a Class F energy efficiency

	Matte Black	28 032 970-33 0010
)	Chrome	28 032 970-00 0010
	Brushed Platinum	28 032 970-06 0010
	Platinum	28 032 970-08 0010
b	Dark Chrome	28 032 970-19 0010
	Light Gold	28 032 970-26 0010
	Brushed Light Gold	28 032 970-27 0010
	Brushed Durabrass (23kt Gold)	28 032 970-28 0010
	Brushed Bronze	28 032 970-42 0010
	Brushed Champagne (22kt Gold)	28 032 970-46 0010
	Champagne (22kt Gold)	28 032 970-47 0010
	Brushed Chrome	28 032 970-93 0010
	Brushed Dark Platinum	28 032 970-99 0010

Required miscellaneous



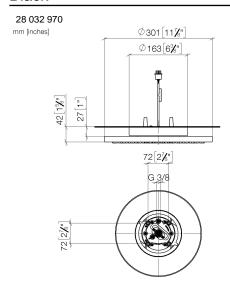
Concealed ceiling installation box for surface-mounted ceiling installation with light -

35 042 970-90 0010

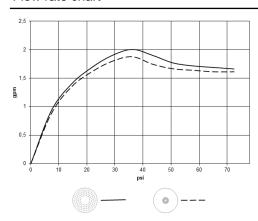
- •max. recess depth 115 mm
- •Provided by customer: Light switch
- •min. recess depth 90 mm
- Pre-assembly kit for three-way diverter included







Flow rate chart



Codes & Standards

ASME A112.18.1	California Energy Commission (CEC)	cUPC	EPA WaterSense
Water Sense	(/	ĸ	



TARA

28 032 970

Certificates

IAPMO_4976

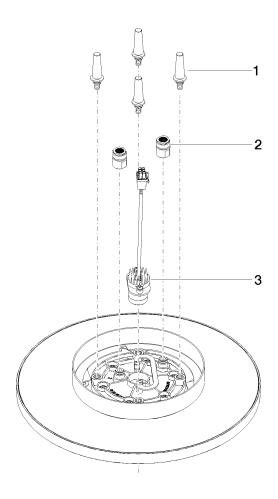
IAPMO_11





28 032 970

Product version from 5/1/2022





TARA

28 032 970

Spare parts list

Product version from 5/1/2022

No.	Item Number	Name	Quantity used	Delivery time
	90 17 20 263 00 90	fixing set	4	2