17 861 680-19

17 861 680-00

17 861 680-06



LOT HOT & COLD WATER DISPENSER - Dark Chrome

17 861 680



- 145mm projection
- rigid, thermally insulated spout
- laminar flow
- height of mixer 233 mm
- height up to laminar flow regulator 213 mm
- hole diameter 35 mm
- provides filtered, hot water up to 93°C
- provides filtered, cold water
- max. flow 2 l/min at 3 bar flow pressure
- ready-to-use control unit for wall mounting (137mm x 159mm x 60mm)
- electronic magnetic valve
- 100-230 V, 50-60 Hz, 18 W power supply unit, incl. country-specific adapter set
- lead-free
- Spout ring cannot be removed.
- This product can help a building meet the requirements of Green Building Rating Systems, e.g. LEED®, BREEAM®, DGNB

A minimum flow pressure of 3 bar is necessary for the HOT & COLD WATER DISPENSER to work perfectly in conjunction with a hot water tank and filter.

In addition, the installation must be above a kitchen sink.

The filter cartridge must be changed every six months. The installation instructions contain further information for guidance.

Detailed planning information and technical data can be found at

www.dornbracht.com/professional

A minimum flow pressure of 3 bar is necessary for the HOT & COLD WATER DISPENSER to work perfectly in conjunction with a hot water tank and

In addition, the installation must be above a kitchen

The filter cartridge must be changed every six months. The installation instructions contain further information for guidance.

Detailed planning information and technical data can be found at www.dornbracht.com/professional

17 861 680-08 Platinum Brushed Durabrass 17 861 680-28 (23kt Gold) Brushed Champagne (22kt 17 861 680-46 Gold) Champagne (22kt 17 861 680-47 Gold) Brushed Dark 17 861 680-99 Platinum

Dark Chrome

Brushed Platinum

Chrome

Required miscellaneous

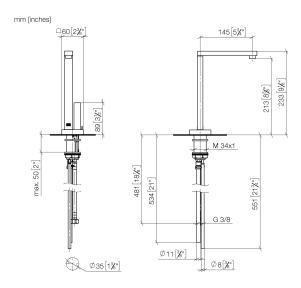


Hot water tank incl. filter -

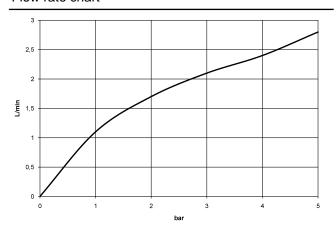
12 892 970 90



17 861 680



Flow rate chart



Codes & Standards

NSF372 NSF61



LOT

17 861 680

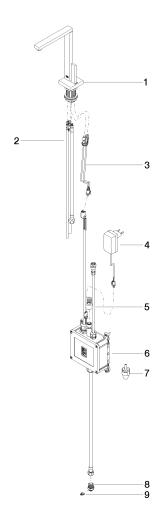
Certificates

IAPMO_N-4

IAPMO_6



17 861 680







17 861 680

Spare parts list