

17 861 875



- 146mm projection
- rigid, thermally insulated spout
- laminar flow
- height of mixer 288 mm
- height up to laminar flow regulator 180 mm
- hole diameter 35 mm
- provides filtered, hot water up to 93°C
- provides filtered, cold water
- max. flow 2 l/min at 3 bar flow pressure
- ready-to-use control unit for wall mounting (137mm x 159mm x 60mm)
- electronic magnetic valve
- 100-230 V, 50-60 Hz, 18 W power supply unit, incl. country-specific adapter set
- lead-free
- Spout ring cannot be removed.
- This product can help a building meet the requirements of Green Building Rating Systems, e.g. LEED®, BREEAM®, DGNB

A minimum flow pressure of 3 bar is necessary for the HOT & COLD WATER DISPENSER to work perfectly in conjunction with a hot water tank and filter.

In addition, the installation must be above a kitchen sink.

The filter cartridge must be changed every six months. The installation instructions contain further information for guidance.

Detailed planning information and technical data can be found at

www.dornbracht.com/professional

A minimum flow pressure of 3 bar is necessary for the HOT & COLD WATER DISPENSER to work perfectly in conjunction with a hot water tank and filter.

In addition, the installation must be above a kitchen sink.

The filter cartridge must be changed every six months. The installation instructions contain further information for guidance.

Detailed planning information and technical data can be found at www.dornbracht.com/professional

Dark Chrome	17 861 875-19
Chrome	17 861 875-00
Brushed Platinum	17 861 875-06
Platinum	17 861 875-08
Durabrass (23kt Gold)	17 861 875-09
Brushed Durabrass (23kt Gold)	17 861 875-28
Matte Black	17 861 875-33
Brushed Champagne (22kt Gold)	17 861 875-46
Champagne (22kt Gold)	17 861 875-47
Brushed Chrome	17 861 875-93
Brushed Dark Platinum	17 861 875-99

Required miscellaneous

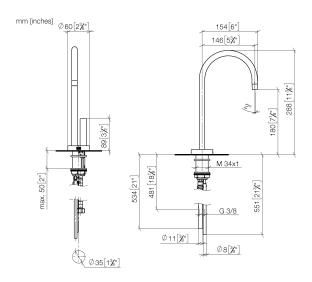


Hot water tank incl. filter -

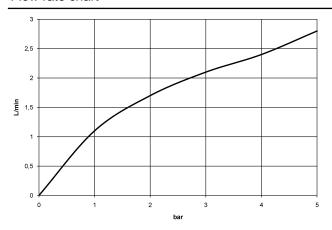
12 892 970 90



17 861 875



Flow rate chart



Codes & Standards

Executive Order no. 1007

NSF372

NSF61



TARA ULTRA

17 861 875

Certificates

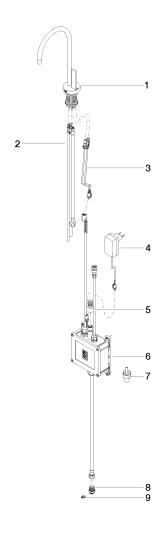
GDV_0400

IAPMO_N-4

IAPMO_6



17 861 875







17 861 875

Spare parts list