



MEM Single-lever lavatory mixer - Brushed Champagne (22kt Gold)

MEM




29 210 782 Product version from 5/5/2021



- 1-3/8" hole diameter
- Flange 2-3/8" x 2-3/8"
- 3x 3/8" flexible supply line
- 2 x pressure hose with 3/8" compression fitting

(ADA)

NOTE: Local building codes may require the use of an anti-scald device. Please refer to remote pressure balance valve (35 914 970 90)

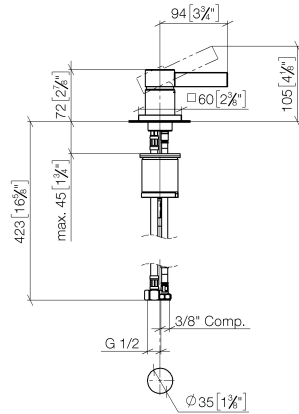
	Brushed Champagne (22kt Gold)	29 210 782-46 0010
	Chrome	29 210 782-00 0010
	Brushed Platinum	29 210 782-06 0010
	Platinum	29 210 782-08 0010
	Dark Chrome	29 210 782-19 0010
	Brushed Durabronze (23kt Gold)	29 210 782-28 0010
	Champagne (22kt Gold)	29 210 782-47 0010
	Brushed Dark Platinum	29 210 782-99 0010

MEM Single-lever lavatory mixer - Brushed Champagne (22kt Gold)

MEM

29 210 782 Product version from 5/5/2021

mm [inches]



Codes & Standards

ADA

MEM Single-lever lavatory mixer - Brushed Champagne (22kt Gold)

MEM

29 210 782 Product version from 5/5/2021

Parts for other
finishes can be found
here: [Chrome](#)

