

META Single-lever tub mixer for wall-mounted installation with hand shower set - Brushed Bronze

33 233 660 Product version from 7/1/2023



- Spout: Round aerated stream
- Water flow rate limited to max. 3.7 gpm
- Hand-held shower: COMPACT RAIN, flow rate max. 1.8 gpm (at 3 bar)
- Hand shower set with anti-scale technology
- Integrated diverter
- 8" Projection
- Flanges Ø 2-3/8"
- Center to center 5-7/8" ± 5/8"
- 1/2" connection
- Metal shower hose 49-1/4" with anti-twist device
- Showerhead holder with rosette, Ø 2-1/4" Internal backflow preventer.

NOTE: Local building codes may require the use of an anti-scald device. Please refer to remote pressure balance valve (35 914 970 90)

Internal backflow preventer.

NOTE: Local building codes may require the use of an anti-scald device. Please refer to remote pressure balance valve (35 914 970 90)

	1	Brushed Bronze	33 233 660-42
		Chrome	33 233 660-00
		Brushed Platinum	33 233 660-06
	۳	Dark Chrome	33 233 660-19
		Light gold	33 233 660-26
е		Brushed Light Gold	33 233 660-27
		Matte Black	33 233 660-33
е		Brushed Champagne (22kt Gold)	33 233 660-46
		Champagne (22kt Gold)	33 233 660-47
		Brushed Chrome	33 233 660-93
	٦	Brushed Dark Platinum	33 233 660-99

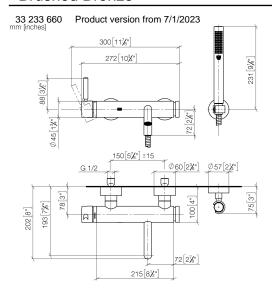
Required article

Rough-in adapter -•Please order 2 adapters

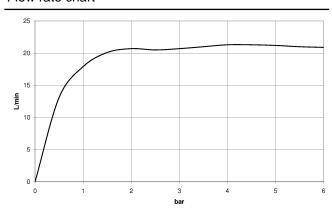
35 080 970-90 0010



META Single-lever tub mixer for wall-mounted installation with hand shower set - Brushed Bronze



Flow rate chart



Codes & Standards

California Energy Commission (CEC) DIN 4109

ISO 3822

Ü-Zeichen



META Single-lever tub mixer for wall-mounted installation with hand shower set - Brushed Bronze

33 233 660 Product version from 7/1/2023

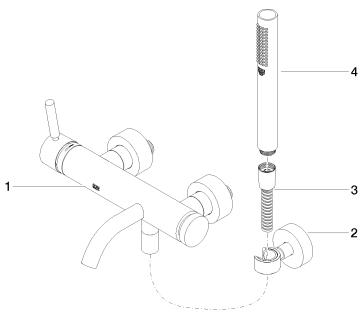
Certificates

LGA_29



META Single-lever tub mixer for wall-mounted installation with hand shower set - Brushed Bronze

33 233 660 Product version from 7/1/2023



Spare parts list

Number		Item Number	Designation	Number of units	Lead time	
	1	33 200 660-42	META Single-lever tub mixer for wall-mounted installation without hand shower set - Brushed Bronze	1	30	
	2	28 050 920-42	holder	1	-	
		Spare part can no longer be ordered, please order the replacement item				
	3	90 30 02 072 00-42	hose	1	30	
	4	90 12 11 140 41-42	shower	1	30	